

UGL

FACT SHEET As of 3/31/24

PROSHARES ULTRA GOLD

Fund objective

ProShares Ultra Gold seeks daily investment results, before fees and expenses, that correspond to two times (2x) the daily performance of the Bloomberg Gold SubindexSM.*

Fund details

Inception Date	12/1/08
Trading Symbol	UGL
Intraday Symbol	UGL.IV
Bloomberg Index	BCOMGC
Symbol	
CUSIP	74347W601
Exchange	NYSE Arca
Net Assets	\$215.98 million
Expense Ratio ¹	0.95%

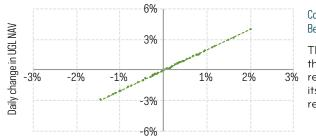
Fund performance and benchmark history²

This ProShares ETF seeks daily investment results that correspond, before fees and expenses, to 2x the daily performance of its underlying benchmark (the "Daily Target"). While the Fund has a daily investment objective, you may hold Fund shares for longer than one day if you believe it is consistent with your goals and risk tolerance. For any holding period other than a day, your return may be higher or lower than the Daily Target. These differences may be significant. Smaller index gains/losses and higher index volatility contribute to returns worse than the Daily Target. Larger index gains/losses and lower index volatility contribute to returns better than the Daily Target. The more extreme these factors are, the more they occur together, and the longer your holding period while these factors apply, the more your return will tend to deviate. Investors should consider periodically monitoring their geared fund investments in light of their goals and risk tolerance.

ProShares Ultra Gold NAV Total Return 12.79% 12.79% 14.52% 14.04% 4.35% 7.14% ProShares Ultra Gold Market Price Total Return 13.14% 13.14% 14.66% 14.18% 4.54% 7.17% Bloomberg Gold Subindex 7.37% 7.37% 12.05% 10.23% 4.76% 6.27% LBMA p.m. Gold Price 6.54% 6.54% 11.85% 11.31% 5.53% 7.06%		10 2024	Year to Date	1-Year	5-Year	10-Year	Fund Inception
Market Price Total Return 13.14% 13.14% 14.66% 14.18% 4.54% 7.17% Bloomberg Gold Subindex 7.37% 7.37% 12.05% 10.23% 4.76% 6.27%		12.79%	12.79%	14.52%	14.04%	4.35%	7.14%
		13.14%	13.14%	14.66%	14.18%	4.54%	7.17%
LBMA p.m. Gold Price 6.54% 6.54% 11.85% 11.31% 5.53% 7.06%	Bloomberg Gold Subindex	7.37%	7.37%	12.05%	10.23%	4.76%	6.27%
	LBMA p.m. Gold Price	6.54%	6.54%	11.85%	11.31%	5.53%	7.06%

Periods greater than one year are annualized.

Daily performance of UGL vs. benchmark during 1Q 2024



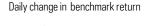
Correlation 3 = 0.99 Beta 4 = 2.00

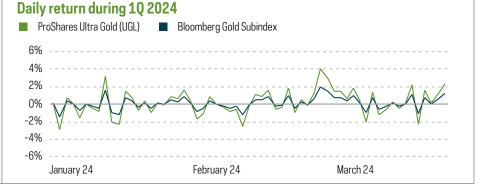
The scatter graph charts the daily NAV-to-NAV results of the fund against its underlying benchmark return on a daily basis.

Some uses for magnified exposure:

Uses for magnified exposure

- Seeking magnified gains (will also magnify losses)
- Getting a target level of exposure for less cash
- Overweighting a market segment without additional cash





This material must be accompanied or preceded by a ProShares Trust II prospectus.

The performance quoted represents past performance and does not guarantee future results. Investment return and principal value of an investment will fluctuate so that an investor's shares, when sold or redeemed, may be worth more or less than the original cost. Current performance may be lower or higher than the performance quoted. Performance data current to the most recent month-end may be obtained by calling 866.776.5125 or visiting ProShares.com. Benchmark performance does not reflect any management fees, transaction costs or expenses. Benchmarks are unmanaged and one cannot invest directly in any benchmark. **ProShares are not suitable for all investors.** Futures trading involves a substantial risk of loss.

Benchmark description

The Bloomberg Gold Subindex[™], a subindex of the Bloomberg Commodity Index, is intended to reflect the performance of gold as measured by the price of COMEX gold futures contracts. It is a "rolling index," which means that it does not take physical possession of any commodities. The roll occurs over a period of five business days in certain months according to a pre-determined schedule, generally beginning on the sixth business day of the month and ending on the tenth business day. Each day, approximately 20% of each rolling futures position that is included in the month's roll is rolled, increasing from 0% to 20%, 40%, 60%, 80% and finally 100%. The Gold Subindex will reflect the performance of its underlying COMEX gold futures contracts, including the impact of rolling, without regard to income earned on cash positions

Benchmark	characte	eristics
-----------	----------	----------

Volatility⁵

11.30%

For more information, visit ProShares.com or ask your financial professional

¹Expense ratio does not include brokerage commissions and related fees paid by the fund. ²Returns are based on the primary market closing price and do not represent the returns you would receive if you traded shares at other times. The first trading date is typically several days after the fund inception date. Therefore, NAV is used to calculate market returns prior to the first traded date. ³"Correlation" is a measure of the strength and direction of a linear relationship between two variables. ⁴"Beta" is a measure of the slope, which is the steepness of the line drawn through the fund return vs. the benchmark return on a daily basis.

* On January 7, 2019 the Fund changed its benchmark to the Bloomberg Gold Subindex (ticker: BCOMGC)

⁵"Volatility" refers to annualized standard deviation, a statistical measure that captures the variations from the mean of an index's returns and that is often used to quantify the risk of the index over a specific time period. The higher the volatility, the more an index's returns fluctuate over time.

This ETF does not invest directly in commodities. This ETF invests substantially in financial instruments linked to the performance of commodities such as swap agreements, forward contracts, and futures and options contracts, which may be subject to greater volatility than investments in traditional securities. Certain of these financial instruments will also subject the fund. The price of gold is volatile and may be affected by large institutional purchases or sales, indirect investment in gold, industrial usage, and political and economic concerns. **Investing in this ETF involves substantial risk, including loss of principal**. ProShares are generally non-diversified and entail certain risks, including risk associated with the use of derivatives (swap agreements, futures contracts and similar instruments), imperfect benchmark correlation, leverage and market price variance. These risks may pose risks different from, or greater than, those associated with a direct investment in the securities underlying the funds' benchmarks, can increase volatility, and may dramatically decrease performance. Narrowly focused investments typically exhibit higher volatility. Please see the summary and full prospectuses for a more complete description of risks. There is no guarantee any ProShares ETF will achieve its investment objective.

ProShares Trust II is a commodity pool as defined in the Commodity Exchange Act and the applicable regulations of the CFTC. ProShare Capital Management LLC is the Trust Sponsor, commodity pool operator (CPO) and commodity trading advisor. The Sponsor is registered as a CPO and commodity trading advisor with the CFTC, and is a member of the NFA. Neither this ETF nor ProShares Trust II is an investment company regulated under the Investment Company Act of 1940 and neither is afforded its protections.

Investing in these ETFs involves significant risks. Investors could lose all or substantially all of their investment. **ProShares Trust II (the issuer) has filed a** registration statement (including a prospectus) with the SEC for the offering to which this communication relates. Before you invest, you should read the prospectus in that registration statement and other documents the issuer has filed with the SEC for more complete information about the issuer and this offering. You may get these documents for free by visiting EDGAR on the SEC website at sec.gov. Alternatively, the issuer will arrange to send you the prospectus if you request it by calling 866.776.5125, or visit ProShares.com. This fund generates a K-1 tax form. ProShares are distributed by SEI Investments bistribution Co., which is not affiliated with the fund's sponsor.